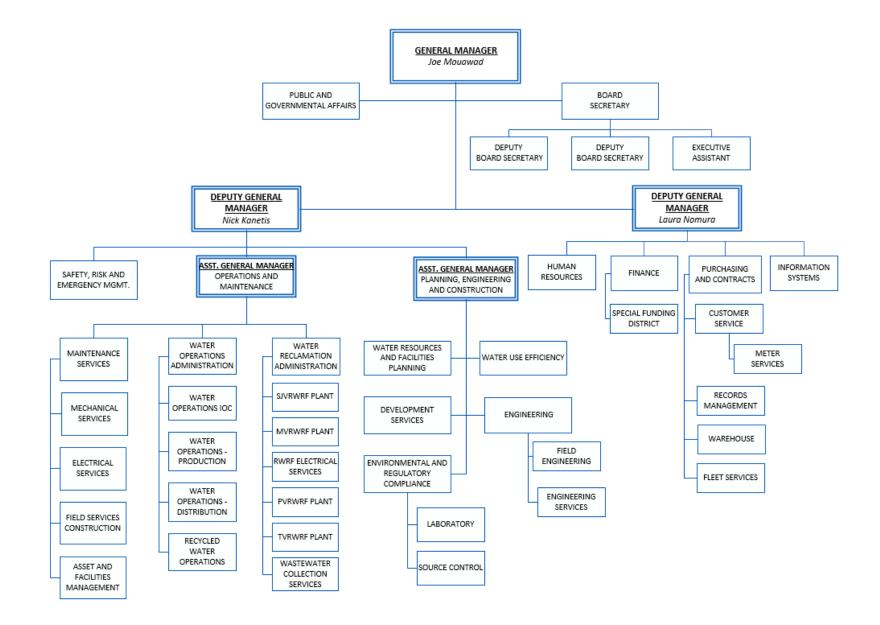
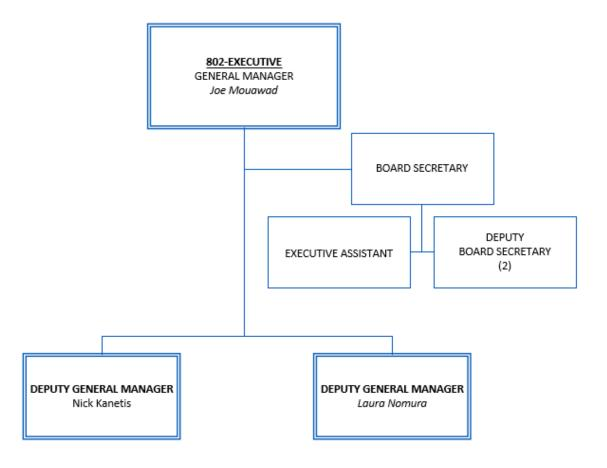
#### DISTRICT ORGANIZATIONAL CHART



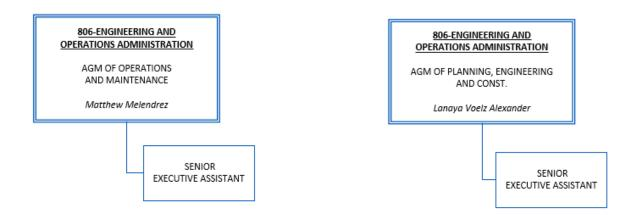




Department Staffing	Dept. 802
Headcount	7
Full Time Equivalent (FTE)	7



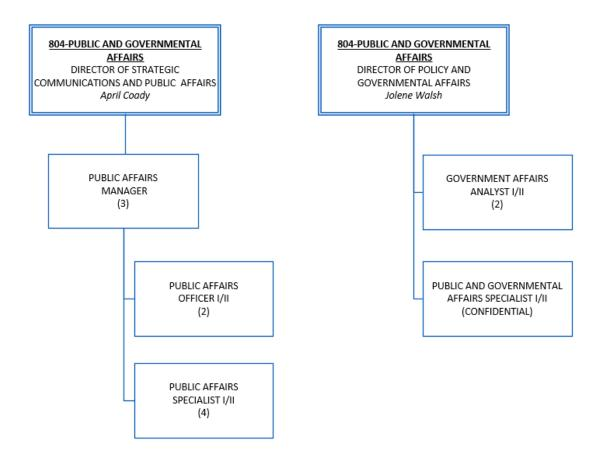
# **Engineering and Operations Administration Department**



Department Staffing	Dept. 806
Headcount	4
Full Time Equivalent (FTE)	4

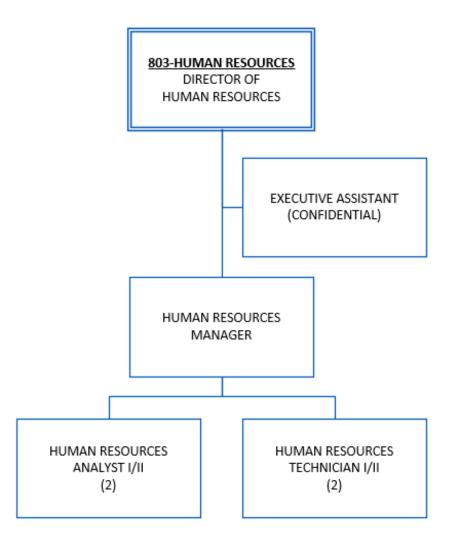


## **Public and Governmental Affairs Department**



Department Staffing	Dept. 804
Headcount	14
Full Time Equivalent (FTE)	14

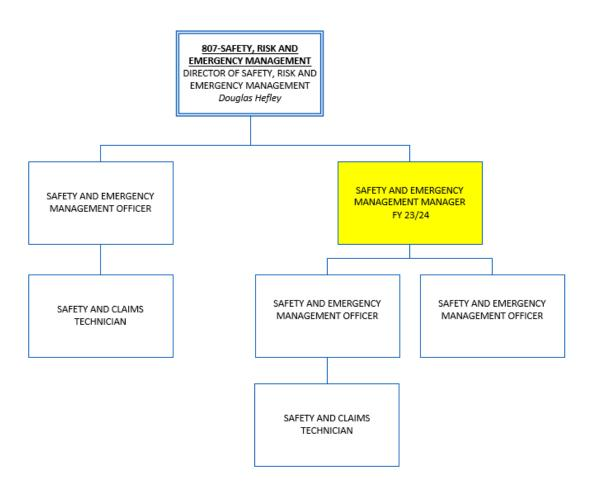




Department Staffing	Dept. 803
Headcount	7
Full Time Equivalent (FTE)	7



# Safety, Risk and Emergency Management Department

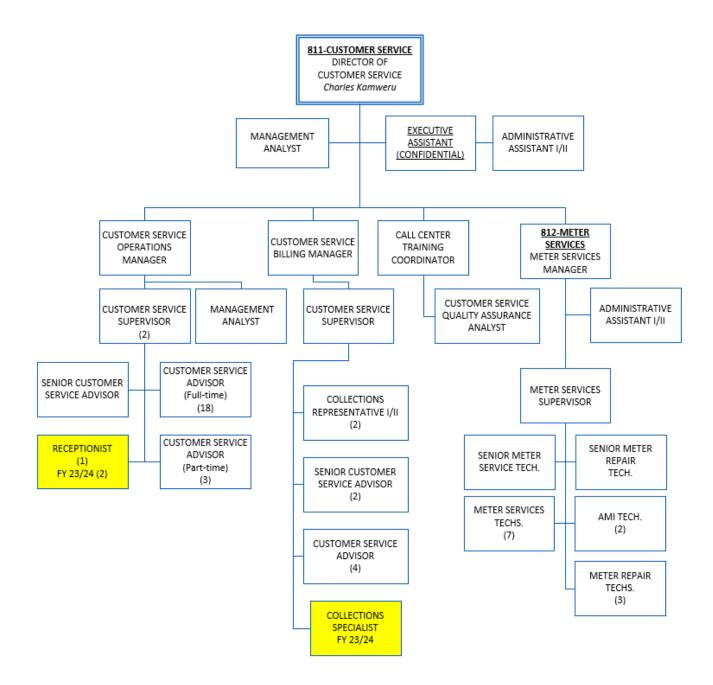


Department Staffing	Dept. 807
Headcount	6
Full Time Equivalent (FTE)	6
FY 2023-24 (+ 1 Position) Revised Head Count/FTE	7



## **Customer Service and Meter Departments**

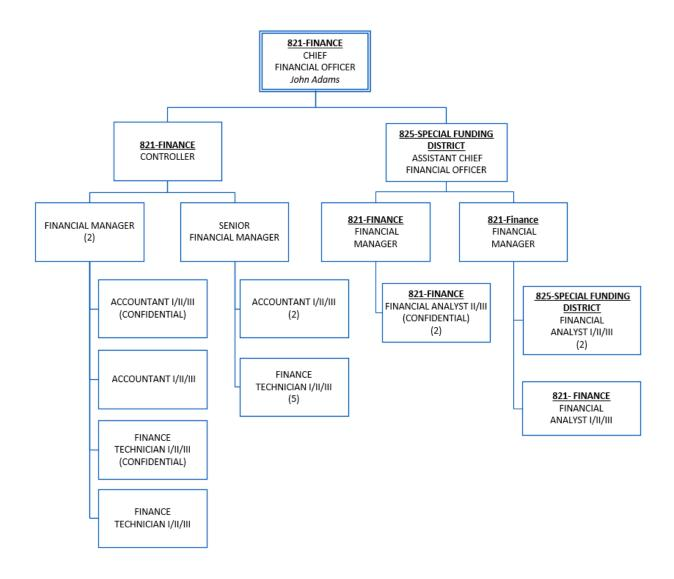
#### **Organizational Chart Departments 811 and 812**



Department Staffing	Dept. 811	Dept. 812
Headcount	44.5	17
Full Time Equivalent (FTE)	44.5	17
FY 2023-24 (+ 3 Position) Revised Head Count/FTE	44.5	17

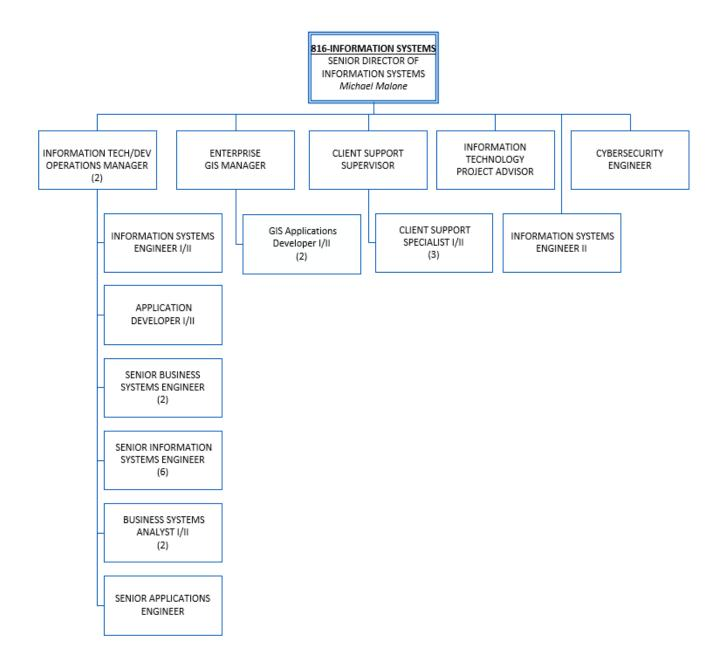


#### **Organizational Chart Departments 821 and 825**



Department Staffing	Dept. 821	Dept. 825
Headcount	21	3
Full Time Equivalent (FTE)	21	3



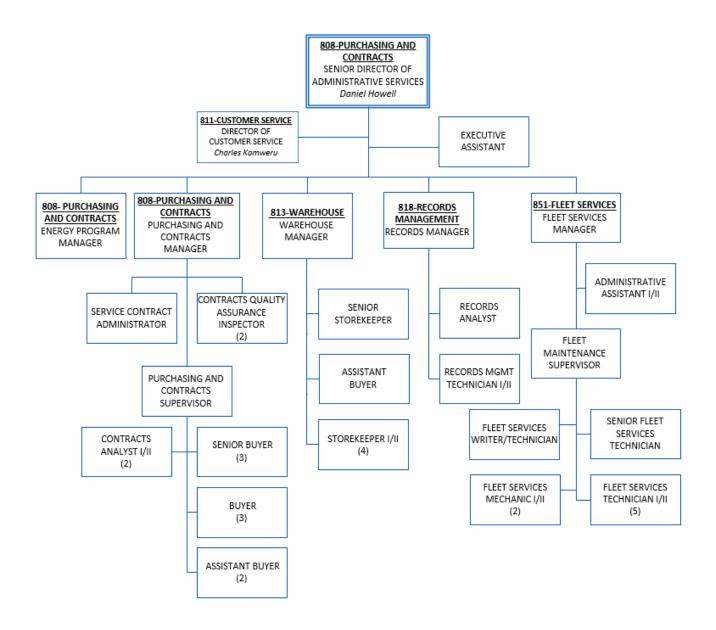


Department Staffing	Dept. 816
Headcount	26
Full Time Equivalent (FTE)	26
FY 2023-24 (- 1 Position) Revised Head Count/FTE	25
FY 2024-25 (- 1 Position) Revised Head Count/FTE	24



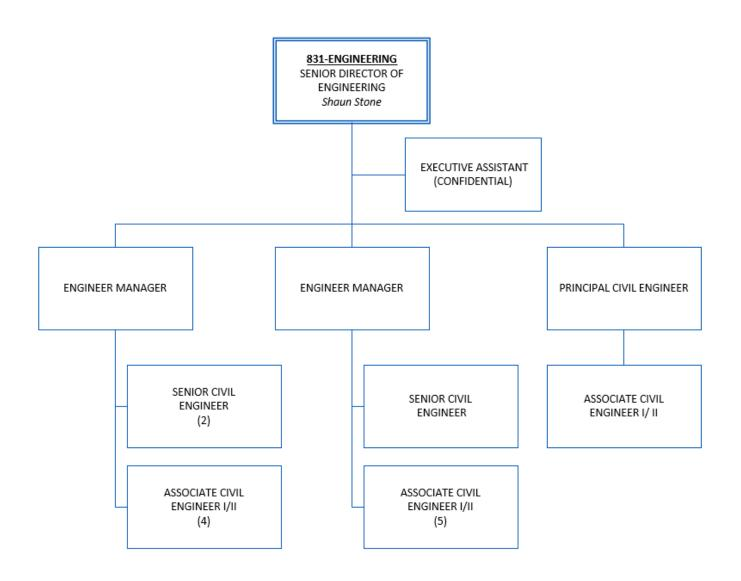
#### Organizational Chart Departments 808, 811\*, 813, 818, and 851

\*Org. chart on separate sheet



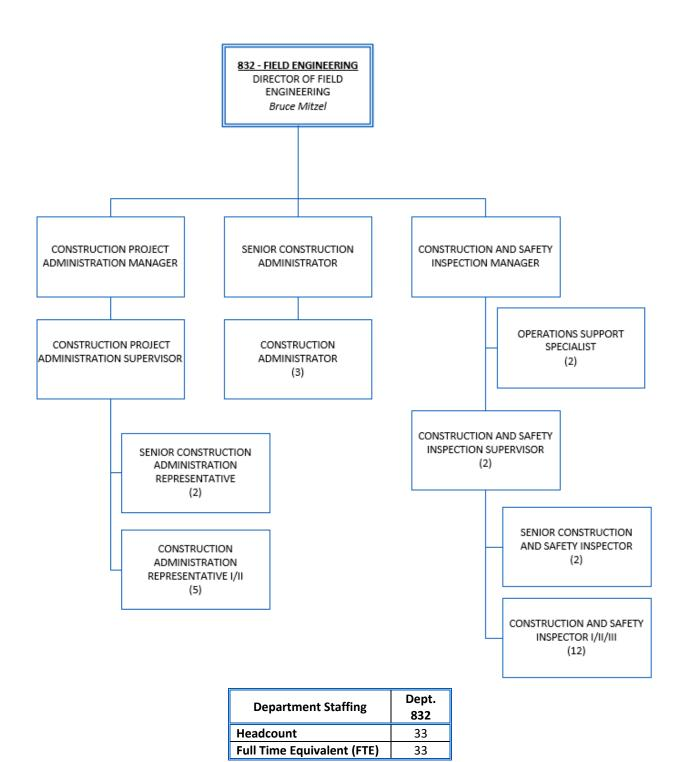
Department Staffing	Dept. 808	Dept. 813	Dept. 818	Dept. 851
Headcount	18	7	3	12
Full Time Equivalent (FTE)	18	7	3	12



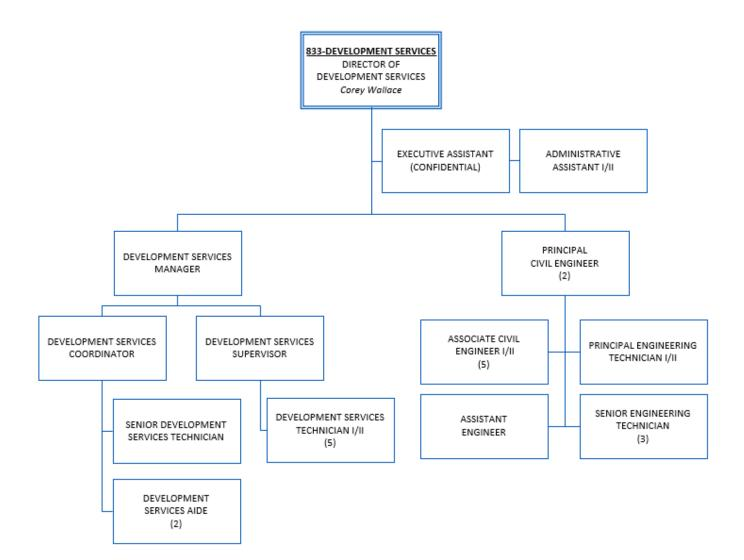


Department Staffing	Dept. 831
Headcount	18
Full Time Equivalent (FTE)	18



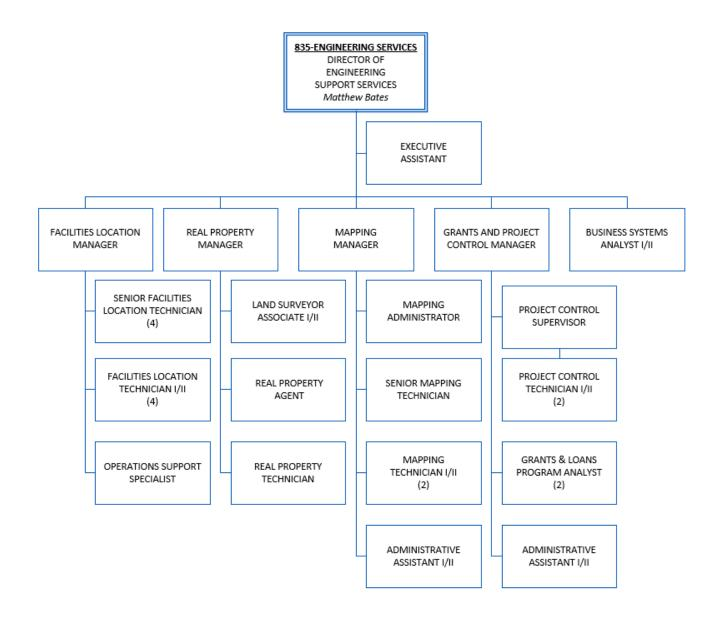






Department Staffing	Dept. 833
Headcount	26
Full Time Equivalent (FTE)	26

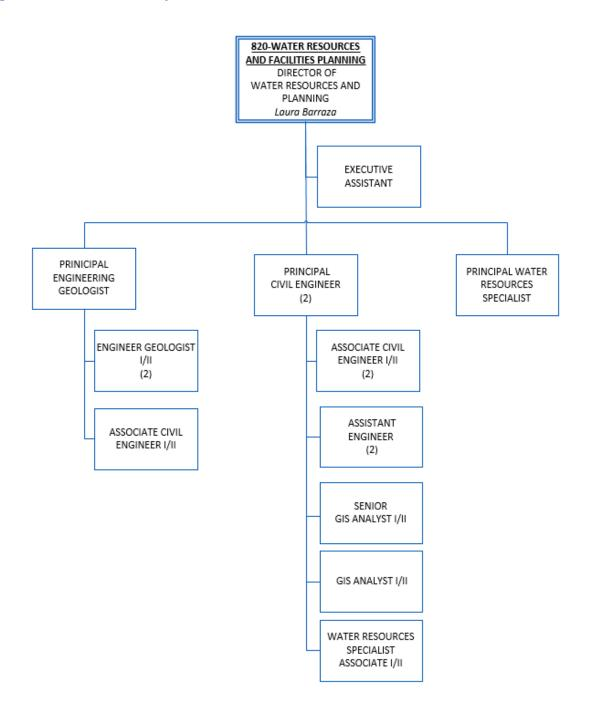




Department Staffing	Dept. 835
Headcount	30
Full Time Equivalent (FTE)	30



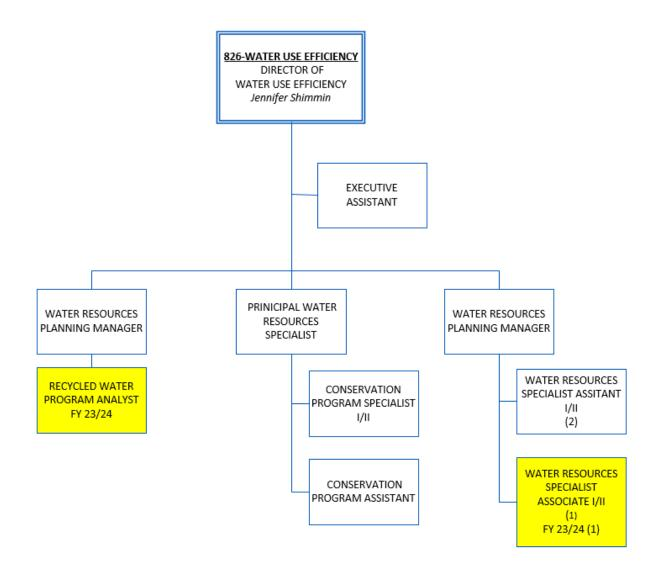
## Water Resources and Facilities Planning Department



Department Staffing	Dept. 820		
Headcount	16		
Full Time Equivalent (FTE)	16		



# Water Use Efficiency Department

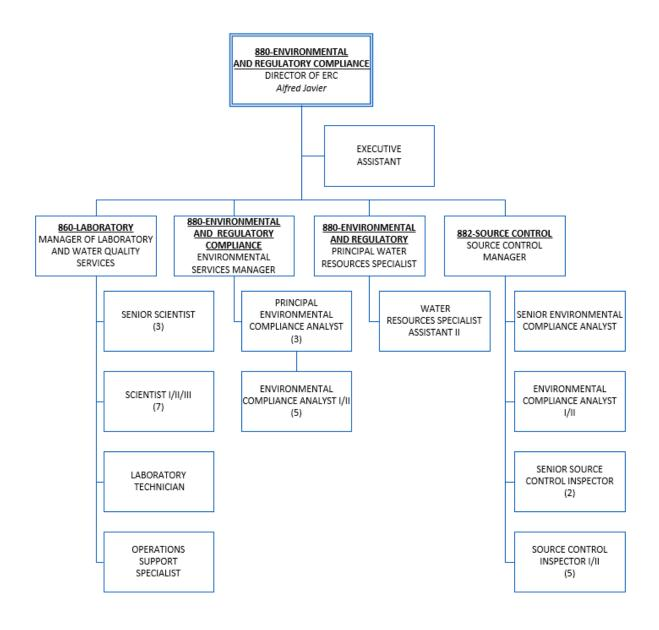


Department Staffing	Dept. 826
Headcount	10
Full Time Equivalent (FTE)	10
FY 2023-24 (+ 2 Position) Revised Head Count/FTE	12



## **Environmental and Regulatory Compliance Departments**

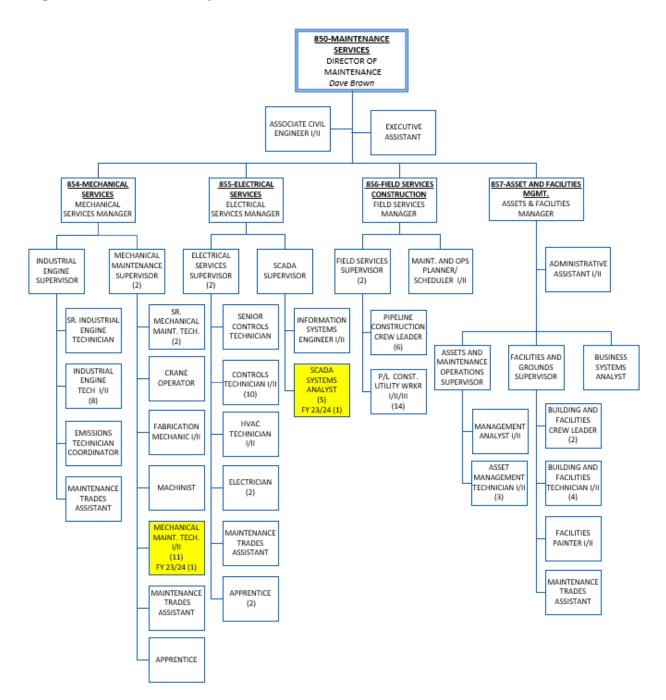
Organizational Chart Departments 860, 880, and 882



Department Staffing	Dept. 860	Dept. 880	Dept. 882	
Headcount	13	13	10	
Full Time Equivalent (FTE)	13	13	10	



### **Maintenance Services Departments**

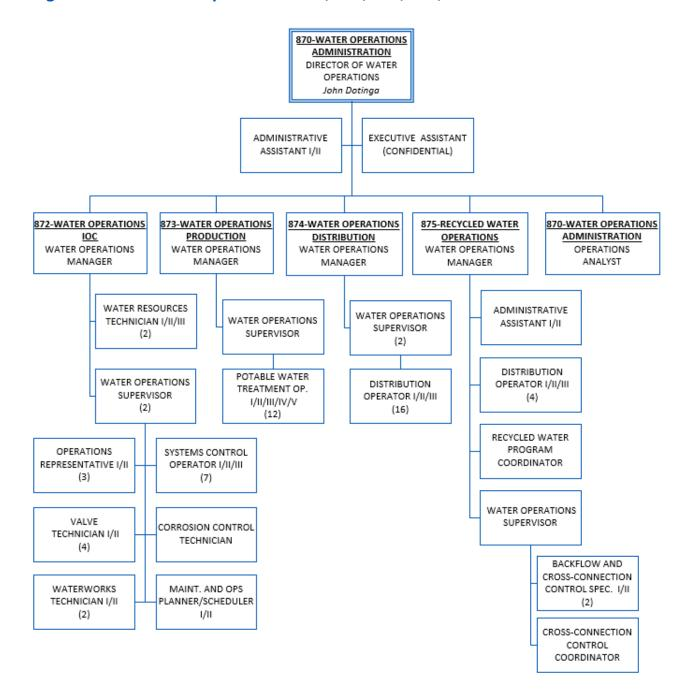


#### Organizational Chart Departments 850, 854, 855, 856, and 857

Department Staffing	Dept. 850	Dept. 854	Dept. 855	Dept. 856	Dept. 857
Headcount	3	33	27	24	17
Full Time Equivalent (FTE)	3	33	27	24	17
FY 2023-24 (+2 Position) Revised Head Count/FTE	3	34	28	24	17



### Water Operations Departments



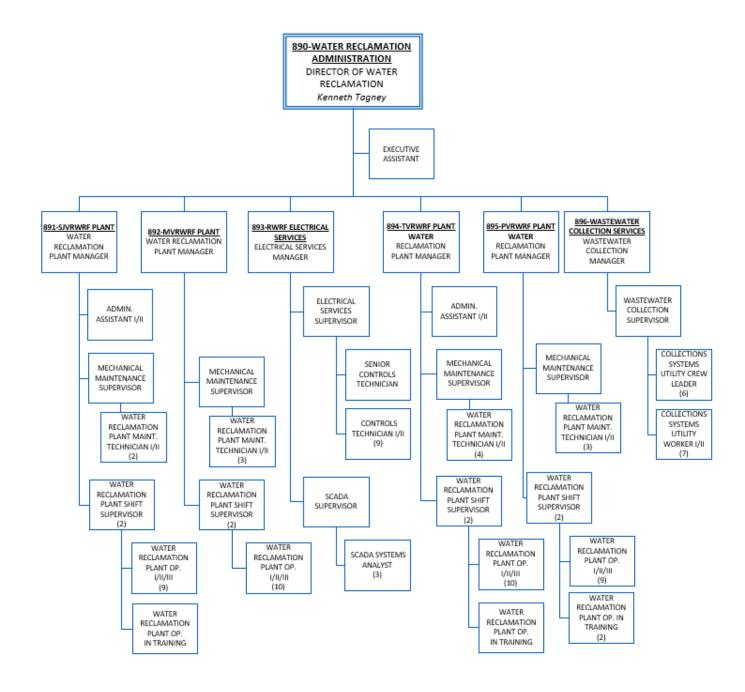
#### Organizational Chart Departments 870, 872, 873, 874, and 875

Department Staffing	Dept. 870	Dept. 872	Dept. 873	Dept. 874	Dept. 875
Headcount	4	23	14	19	11
Full Time Equivalent (FTE)	4	23	14	19	11



### Water Reclamation Department

#### Organizational Chart Departments 890, 891, 892, 893, 894, 895, and 896



Department Staffing	Dept. 890	Dept. 891	Dept. 892	Dept. 893	Dept. 894	Dept. 895	Dept. 896
Headcount	2	17	17	16	20	18	15
Full Time Equivalent (FTE)	2	17	17	16	20	18	15

